


4515 East 139th Street Grandview, MO 64030 (800) 362-9055 Fax (800) 362-1463 www.PRIER.com

C-108/208 Freezeless Hot & Cold Wall Hydrant



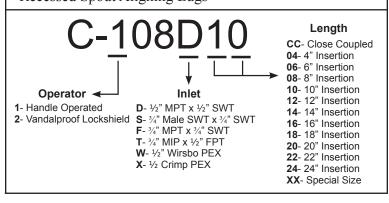
- •Residential/Commercial
- Freezeless
- Anti-Siphon
- Backflow Check Valve
- •Self-Draining
- Hot & Cold Mixing


PRIER C-108 provides a year round source of tempered water to areas of structures that are subject to freezing temperatures. The hydrant valve is connected to the supply piping in the heated portion of the structure, eliminating the possibility

of freezing. Hot side is loose key operated to prevent unauthorized operation or accidental operation by children. Due to its patented design, the same product is available as horizontal or vertical. Ordering the C-208 gives you the same style hydrant but with vandalproof extended lockshields with operating key on both Hot & Cold stems.

The PRIER C-108 has all the characteristics of the historically proven C-134 with the added protection of a self-draining Anti-Siphon Vacuum Breaker and Backflow Check Valve. It is available from stock in lengths from Close Coupled to 24"; longer sizes are available on request.

- •Horizontal or Vertical installation with same product
- •Anti-Siphon Vacuum Breaker with Backflow Check Valve
- •Internal checks to prevent thermal migration
- •3 ¹/₂" Center-to-Centers-installation template provided
- •Enclosed Screwholes easily secure mounting screws
- •Solid Brass Body, Valve Stem Cap, Seat and Stem Ends
- •Satin Nickel Plated Body maintains nice finish indefinitely
- •Stainless Steel Seat Washer Screw & Handle Screw
- •Full Circle ACME Threads secure Stem and Seat End
- •Lock Shield Cap for stronger valve design
- •AFG Teflon with Graphite Packing for easy maintenance
- •Standard "OO" Size Seat Washer
- •Recessed Spout Aligning Lugs






C-108/208



Parts for C-108/208 Hot & Cold Freezeless Wall Hydrants



ID	Part No.	Description	ID	Part No.	Description	
1, 4	Stem Assembly	See Chart Below		P-003CP	Replacement Vacuum Breaker	
2	300-1008	Valve Stem Cap	8	300-0030	Hose Thread Nut	
3	C-134KT-805	Oval Style Handle & Screw Kit	9	336-0005	O-Ring for Hose Thread Ad.	
4	C-134KT-802	Stem Washer & Screw Kit 10 300-0029 Ho		Hose Thread Adapter		
5	C-134KT-803	Stem Packing Replacement Kit	11	C-108KT-805	Red Handle & Screw Kit	
6	C-108KT-808	Operating Key on Lanyard				

Replacement Stems for C-108/208 Hydrants



PRIER Universal Stems are replacement stems for any size from Close Coupled to 14". They require cutting the rod to proper length and soldering the brass stem end to the rod as directed in instructions.

Part Number	Style	Description	
231-02CC	Е	Close Coupled E Style Stem for C-144 5 1/16 OAL	
231-0204	Е	4" E Style Stem for C-144 7 9/16" OAL	
231-0206	Е	6" E Style Stem for C-144 9 9/16" OAL	
231-0208	Е	8" E Style Stem for C-144 11 9/16" OAL	
231-0210	Е	10" E Style Stem for C-144 13 9/16" OAL	
231-0212	Е	12" E Style Stem for C-144 15 9/16" OAL	
231-0214	Е	14" E Style Stem for C-144 17 9/16" OAL	
231-0216	Е	16" E Style Stem for C-144 19 9/16" OAL	
231-0218	Е	18" E Style Stem for C-144 21 9/16" OAL	
231-0220	Е	20" E Style Stem for C-144 23 9/16" OAL	
231-0222	Е	22" E Style Stem for C-144 25 9/16" OAL	
231-0224	Е	24" E Style Stem for C-144 27 9/16" OAL	
231-02US	Е	Universal Stem for E Style C-144	